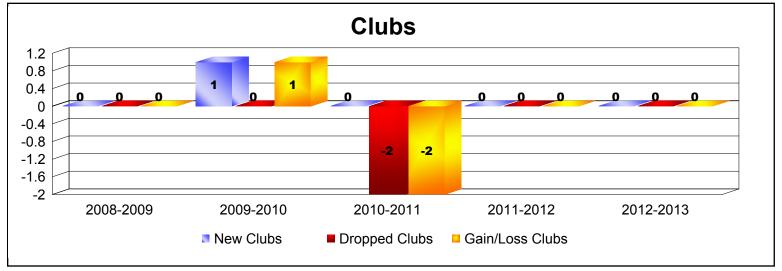
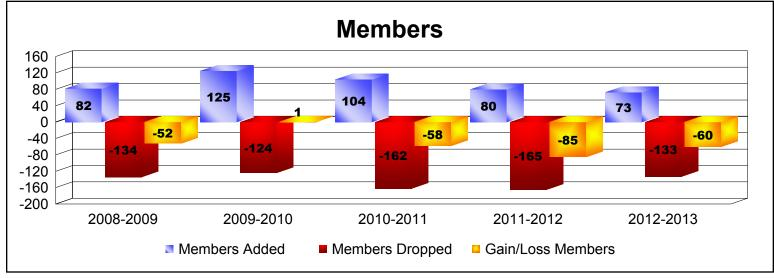
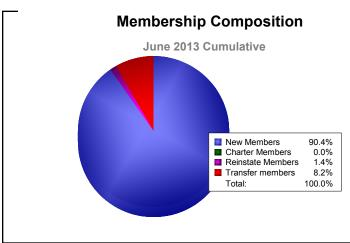
District 14 C

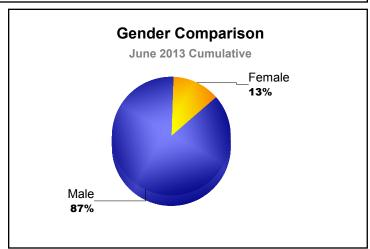
As of June 2013 Cumulative

Year	New Clubs	Dropped Clubs	Gain/ Loss Clubs	New Members	Charter Members	Reinstate Members	Transfer Members	Total Member Added	Total Members Dropped	Gain/ Loss Members
2008-2009	0	0	0	76	0	5	1	82	-134	-52
2009-2010	1	0	1	92	23	3	7	125	-124	1
2010-2011	0	-2	-2	98	0	0	6	104	-162	-58
2011-2012	0	0	0	70	0	2	8	80	-165	-85
2012-2013	0	0	0	66	0	1	6	73	-133	-60
Average	0	0	0	80	5	2	6	93	-144	-51









MBR0065 Page 1 of 1 9/12/2013 11:17:45AM